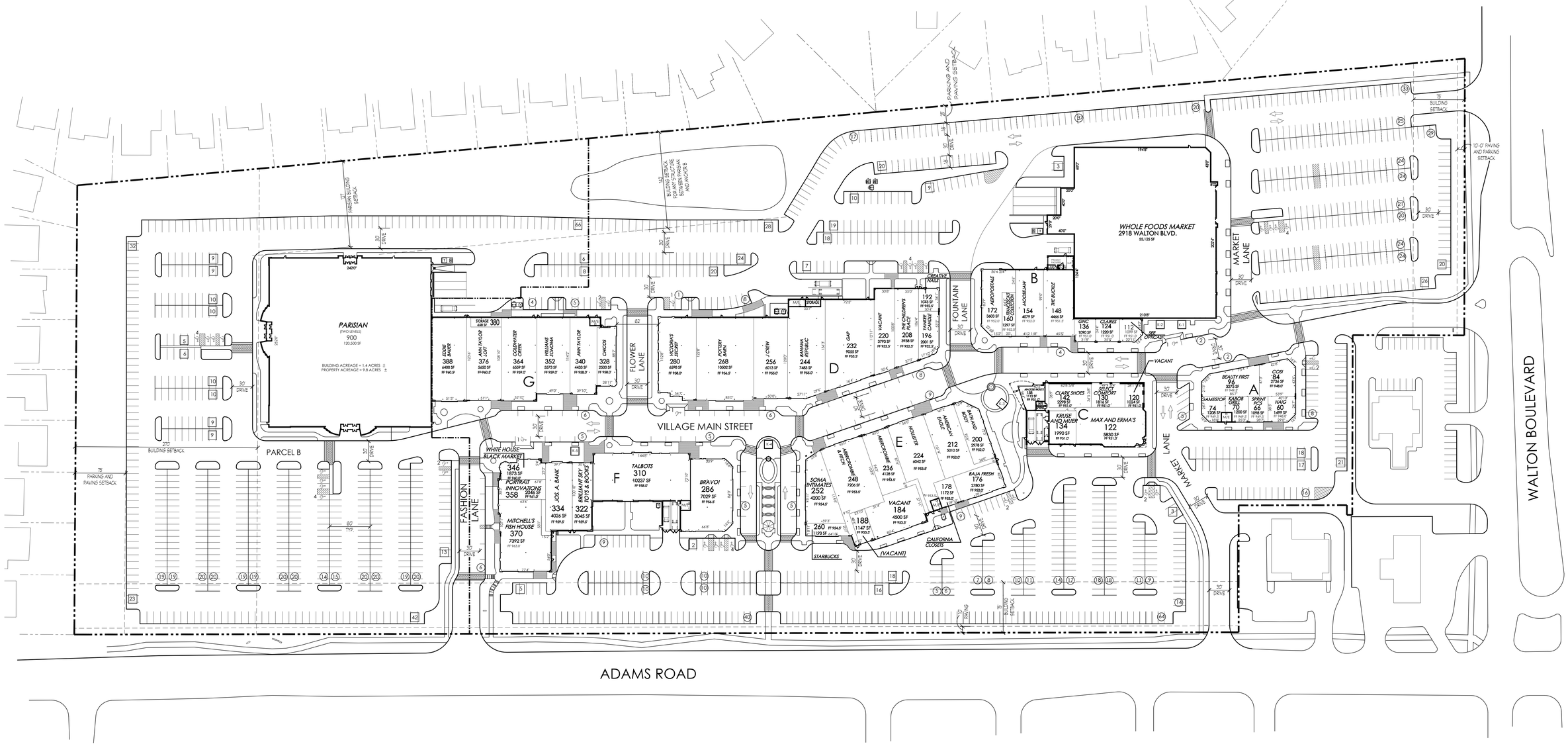

TABULATIONS

BUILDING	GLA	GBA
PARISIAN BLDG 900	120,500 SF	120,500 SF
WHOLE FOODS MARKET BLDG 100	55,125 SF	55,125 SF
SHOPS:		
BUILDING "A"	11,016 SF	11,223 SF
BUILDING "B"	16,854 SF	17,647 SF
BUILDING "C"	14,070 SF	14,642 SF
BUILDING "D"	50,426 SF	50,940 SF
BUILDING "E"	40,356 SF	40,557 SF
BUILDING "F"	35,648 SF	36,234 SF
BUILDING "G"	31,115 SF	31,970 SF
TOTAL SHOP GLA	199,485 SF	203,213 SF
RETAIL CENTER TOTAL GLA:	375,110 SF	378,838 SF
K (5) 12' x 12' KIOSKS	720 SF	
TOTAL PARKING PROVIDED:		1597 SPACES

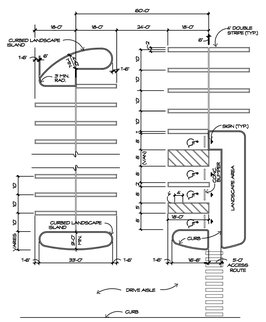

TYPICAL PARKING LAYOUT FOR SURFACE (10' x 18')

NO SCALE

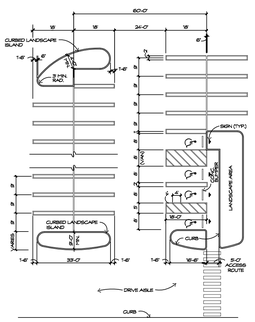

TYPICAL PARKING LAYOUT FOR SURFACE (9' x 18')

NO SCALE

LEASE PLAN

SCALE: 1" = 60'-0"

DATE: MARCH 30, 2011

NORTH

0 30' 60' 120' 180'

"It is understood and agreed that this plan is attached merely for the purpose of showing the general layout of the shopping center and approximate location of the premises and that the plan is not final, to scale and is subject to change without notice to Tenant. Nothing herein shall be deemed to create in Tenant or to grant Tenant any easement or other similar rights by virtue of this plan, nothing contained herein shall be deemed to limit or restrict Landlord's right to change, alter or expand the shopping center buildings, land area, improvements, parking areas, common areas or any part or parts thereof. All private roads and driveways, land area, common areas or parking areas, as same may be provided from time to time, shall be deemed to be included in the shopping center. This exhibit is also not to be construed as any representation regarding the location or opening date of any Tenant or the occupancy of the shopping center, and this exhibit is subject to any changes or approvals as may be required by governmental agencies having jurisdiction."

Robert B. Aikens & ASSOCIATES, L.L.C.
350 N. Old Woodward Avenue, Suite 300
Birmingham, MI 48009 ph: 248-283-1071

Wah Yee Associates
Architects & Planners
37911 WEST TWELVE MILE ROAD
FARMINGTON HILLS, MICHIGAN 48331
PHONE 248.489.9160 FAX 489.0133

JOB NO. 3927

the VILLAGE OF ROCHESTER HILLS

CAD DWG 3927L27_3-30-11.DWG